### The ECHR

## facts & figures



(....

EURO COUR EUROPÉE COUNCIL OF EUROPE



CONSEIL DE L'EUROPE

THE EUROPEAN COURT OF HUMAN RIGHTS

IN FACTS & FIGURES

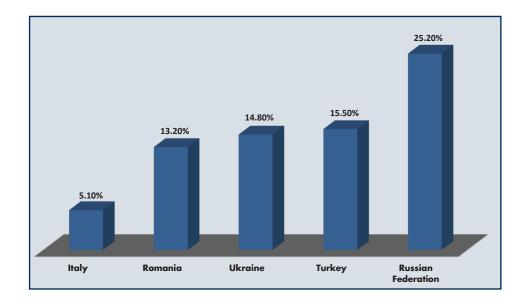
### 2019

### Pending allocated cases

Approximately 59,800 applications were pending before a judicial formation at 31 December 2019. A quarter of these applications had been lodged against the Russian Federation.

The number of applications allocated to a judicial formation in 2019 exceeded the number disposed of judicially during the year.

### on 31 December 2019



This document has been prepared by the Public Relations Unit, and does not bind the Court. It is intended to provide basic general information about the way the Court works.

For more detailed information, please refer to documents issued by the Registry available on the Court's website: **www.echr.coe.int** 

© European Court of Human Rights, February 2020

**Judgments by State** 

### Applications allocated to a judicial formation

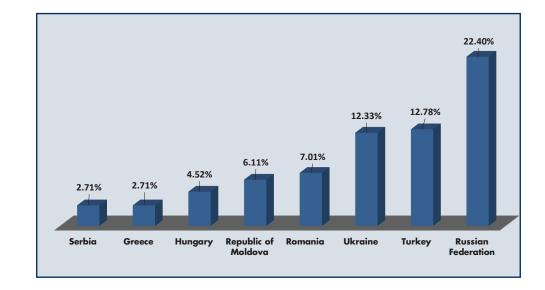
Applications which are allocated to a judicial formation are those for which the Court has received a correctly completed form, accompanied by copies of relevant documents.

These applications will be examined by a single judge, a Committee or a Chamber of the Court. These figures do not include applications which are at the pre-judicial stage (incomplete case file).

In 2019 about 44,500 applications were allocated to one of the Court's judicial formations.

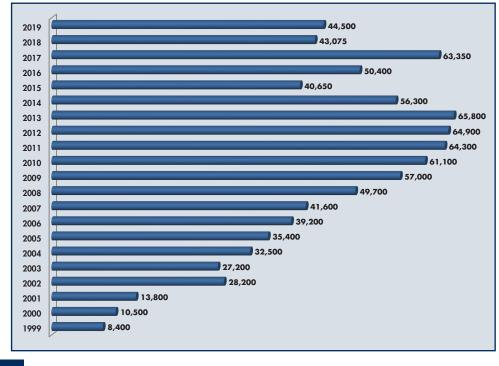
Almost half the judgments concerned 3 of the 47 member States, namely the Russian Federation (198), Turkey (113) and Ukraine (109). Nearly a quarter of all the judgments delivered by the Court concerned the Russian Federation.

Of the total number of judgments delivered in 2019, the Court found at least one violation of the Convention by the respondent State in 89% of the cases.



Since the Court was established in 1959, the Court has delivered 22,535 judgments. More than a third of them have concerned 3 member States: Turkey (3,645), the Russian Federation (2,699) and Italy (2,410).

### on 31 December 2019



### Judgments delivered by the Court

In recent years the Court has concentrated on examining complex cases, and has decided to join certain applications which raise similar legal questions so that it can consider them jointly.

A single judgment may therefore encompass a number of applications.

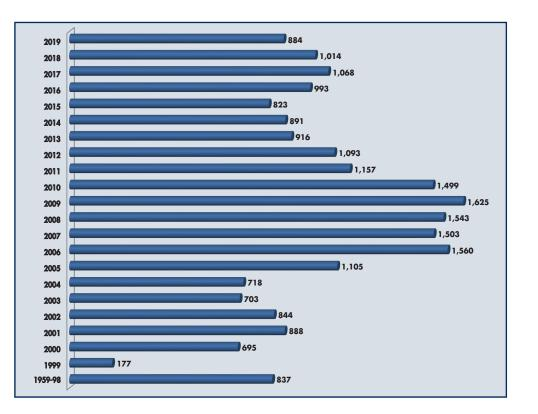
In 2019 the Court delivered 884 judgments concerning 2,187 applications.

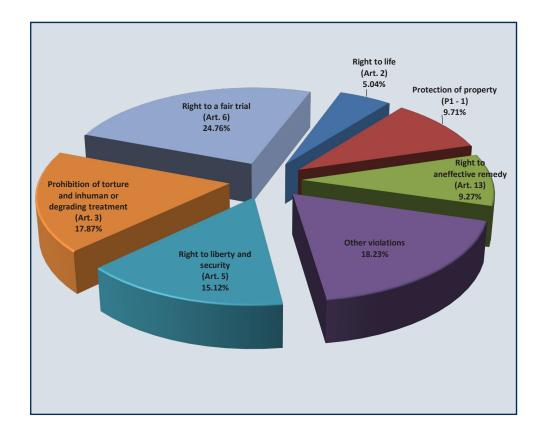
In 2019 the Court completed its examination of a total of 40,667 applications with a judgment or decision or by striking the case out of the list.

### Subject-matter of the Court's violation judgments

In the judgments delivered by the Court in 2019, nearly a quarter of the violations concerned Article 6 (right to a fair hearing), whether on account of the fairness or the length of the proceedings.

In addition, more than 20% of the violations found concerned serious breaches of the Convention, namely the right to life or the prohibition of torture and inhuman or degrading treatment (Articles 2 and 3).

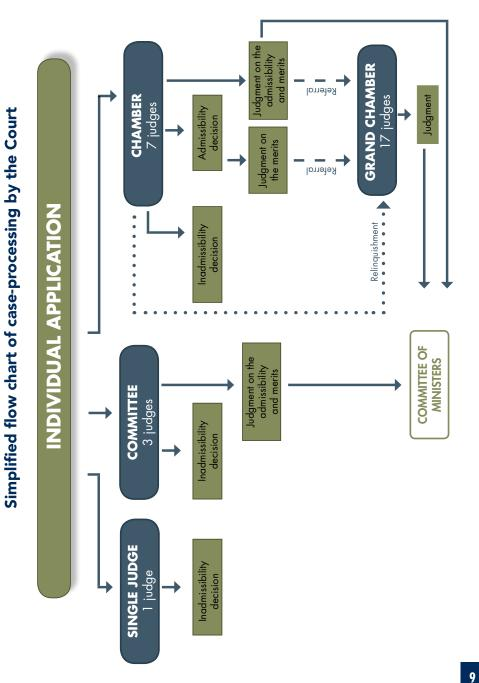




8

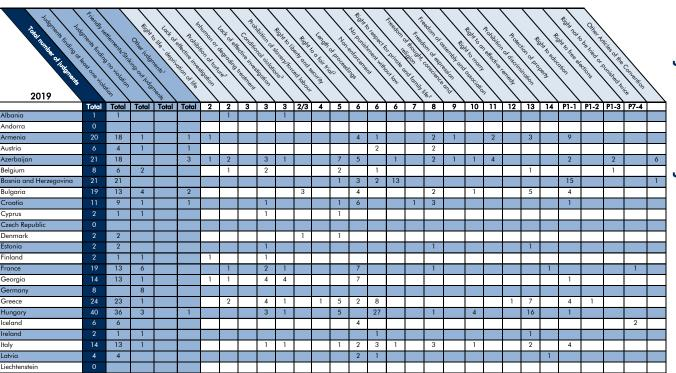
### Throughput of applications in 2019

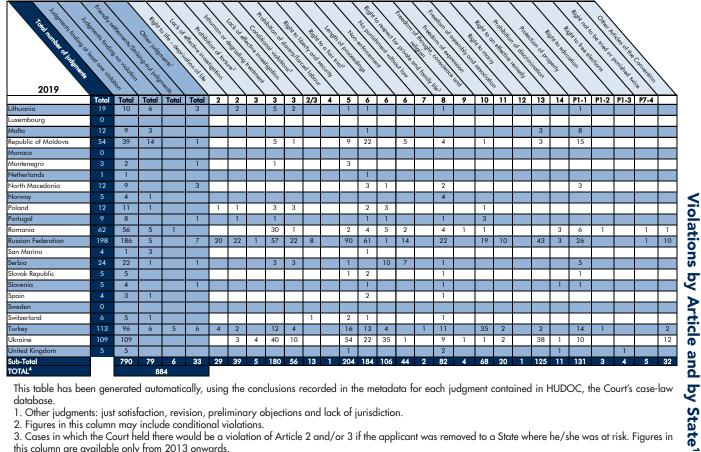
	2110 to 170	iu <sub>er</sub>	¥0. %	2
Lonne .	in the state			0/20/ 11
IS THE	210 - 19 - 11 - 11 - 11 - 11 - 11 - 11 -	Alticolicolicolicolicolicolicolicolicolicol	<b>T</b> OJIK OF G <b>N 4 4 1 1 1 1 1 1 1 1 1 1</b>	
	2019	2019	2019	2019
Albania	88	47	1	48
Andorra	6	7	0	-
Armenia	148	372	41	41;
Austria	199	188	5	19
Azerbaijan	397	427	56	48
Belgium	139	161	9	17
Bosnia and Herzegovina	1,784	658	379	1,03
Bulgaria	750	746	20	76
Croatia	712	711	16	72
Cyprus	45	44	2	4
Czech Republic	300	277	0	27
Denmark	59	48	2	5
Estonia	121	129	13	14
Finland	131	131	2	13
France	693	578	19	59
Georgia	131	1,390	14	1,40
Germany	584	542	8	55
Greece	344	302	26	32
lungary	950	1,310	106	1,41
celand	40	15	6	2
reland	37	33	2	3
taly	1,454	2,403	15	2,41
.atvia	233	195	4	19
.iechtenstein	6	6	0	
.ithuania	396	406	24	43
.uxembourg	23	20	0	2
Nalta	35	34	12	4
Republic of Moldova	635	697	74	77
Nonaco	8	1	0	
Montenegro	427	442	3	44
Netherlands	400	390	1	39
North Macedonia	262	246	11	25
Norway	102	99	5	10
Poland	1,834	1,885	12	1,89
Portugal	188	122	11	13
Romania	2,656	3,016	245	3,26
Russian Federation	12,782	8,793	445	9,23
San Marino	10	4	7	1
jerbia	2,160	2,445	150	2,59
ilovak Republic	300	297	9	30
ilovenia	210	222	5	22
ipain	606	707	6	71
Sweden	209	205	0	20
Switzerland	279	275	6	28
Turkey	7,274	4,880	216	5,09
Jkraine	3,991	2,227	187	2,41
Jnited Kingdom	344	347	12	35
TOTAL	44,482	38,480	2,187	40,66
		00,400	2,107	40,00



**European Court of Human Rights** 

# Violations by Article and by State





This table has been generated automatically, using the conclusions recorded in the metadata for each judgment contained in HUDOC, the Court's case-law database.

1. Other judgments: just satisfaction, revision, preliminary objections and lack of jurisdiction.

2. Figures in this column may include conditional violations.

3. Cases in which the Court held there would be a violation of Article 2 and/or 3 if the applicant was removed to a State where he/she was at risk. Figures in this column are available only from 2013 onwards.

4. Including nineteen judgments which concern two or more respondent States.

### February 2020

European Court of Human Rights Public Relations Unit F-67075 Strasbourg cedex





www.echr.coe.int

