The ECHR

in facts & figures





THE
EUROPEAN
COURT
OF HUMAN
RIGHTS

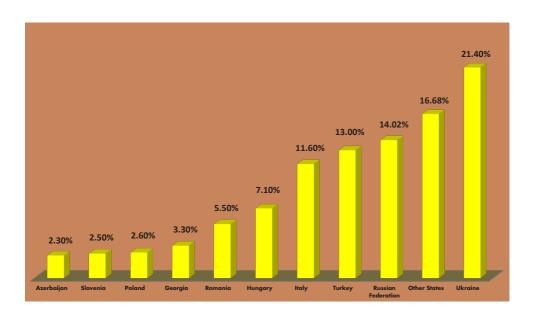
IN FACTS & FIGURES

This document has been prepared by the Public Relations Unit of the Court, and does not bind the Court. It is intended to provide basic general information about the way the Court works.
For more detailed information, please refer to documents issued by the Registry available on the Court's website: www.echr.coe.int
© European Court of Human Rights, March 2016

Pending allocated cases

Approximately 64,850 applications were pending before a judicial formation on 31 December 2015. Almost half of these applications had been lodged against one of the following 3 member States: Ukraine, the Russian Federation and Turkey.

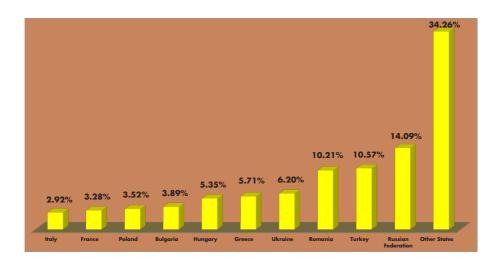
on 31 December 2015



Violation judgments by State in 2015

In 2015 nearly a third of the judgments delivered by the Court concerned 3 of the Council of Europe's 47 member States: the Russian Federation (116), Turkey (87) and Romania (84).

Of the total number of judgments delivered in 2015, the Court has found at least one violation of the Convention by the respondent State in 84% of the cases.



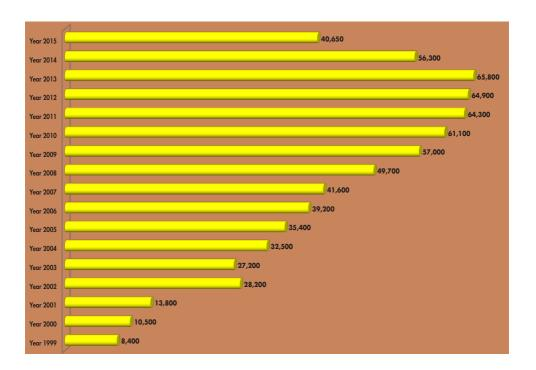
Since the Court was established in 1959, more than half of the judgments delivered by it have concerned 5 member States: Turkey (3,182), Italy (2,336), the Russian Federation (1,720), Romania (1,197) and Poland (1,099).

Applications allocated to a judicial formation

Applications which are allocated to a judicial formation are those for which the Court has received a correctly completed form, accompanied by copies of relevant documents.

These applications will be examined by a single judge, a Committee or a Chamber of the Court. These figures do not include applications which are at the pre-judicial stage (incomplete case file).

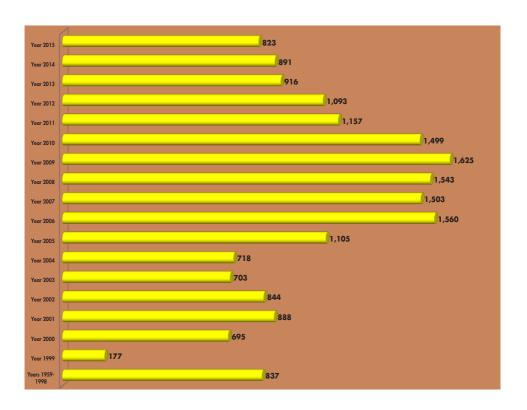
on 31 December 2015



Judgments delivered by the Court

In recent years the Court has concentrated on examining complex cases, and has decided to join certain applications which raise similar legal questions so that it can consider them jointly. Thus, although the number of judgments delivered each year is not increasing as rapidly as in the past, the Court has examined more applications.

In 2015 the Court delivered 823 judgments concerning 2,441 applications. A total of 45,576 applications were decided in 2015, through a judgment or decision, or by being struck out of the list.

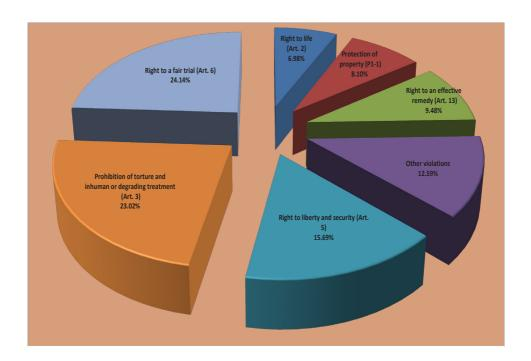


Subject-matter of the Court's violation judgments in 2015

In the judgments delivered by the Court in 2015, a fourth of the violations concerned Article 6 (right to a fair hearing), whether on account of the fairness or the length of the proceedings.

Furthermore, nearly 23% of the violations found by the Court concerned the prohibition of torture and inhuman or degrading treatment (Article 3). In addition, 15% of the violations found concerned the right to liberty and security (Article 5).

It should be noted that 30% of the findings of a violation concerned a serious breach of the Convention, namely the right to life or the prohibition of torture and inhuman or degrading treatment (Articles 2 and 3).



Throughput of applications in 2015

				_
forme	Ollo 400 licology of short	This de clare day de l	And Andrian in 2015	2015
S'Ang	Tudied Copy Oct	his declared one of	Then Colio	de Plico nu
\ '	Ton "Cia, to a Tong	Art of . 6t . 12	or washing in	Cide Monates
	2015	2015	2015	2015
Albania	147	79	22	101
Andorra	6	6	0	6
Armenia	122	178	9	187
Austria	263	241	7	248
Azerbaijan	268	123	30	153
Belgium	202	198	19	217
Bosnia and Herzegovina	908	790	10	800
Bulgaria	1,031	1,176	37	1,213
Croatia	812	832	25	857
Cyprus	32	24	20	44
Czech Republic	340	403	4	407
Denmark	45	48	0	48
Estonia	190	181	5	186
Finland	177	256	7	263
France	1,088	1,156	33	1,189
Georgia	80	197	4	201
Germany	789	901	12	913
Greece	457	670	94	764
Hungary	4,235	1,363	88	1,451
Iceland	10	11	1	12
Ireland	18	16	0	16
Italy	1,935	4,438	25	4,463
Latvia	246	406	7	413
Liechtenstein	13	16	2	18
Lithuania	377	278	21	299
Luxembourg	22	24	1	25
Malta	24	30	7	37
Republic of Moldova	1,011	926	20	946
Monaco	9	8	0	8
Montenegro	129	452	7	459
Netherlands	496	552	0	552
Norway	73	78	1	79
Poland	2,182	2,254	31	2,285
Portugal	233	169	20	189
Romania	4,606	4,180	260	4,440
Russian Federation	6,009	6,553	160	6,713
San Marino	4	6	1	7
Serbia	1,236	2,491	121	2,612
Slovak Republic	353	344	15	359
Slovenia	212	248	15	263
Spain	553	668	4	672
Sweden	213	211	6	217
Switzerland	318	321	11	332
The former Yugoslav	362	328	12	340
Republic of Macedonia				
Turkey	2,208	3,060	158	3,218
Ukraine	6,010	5,712	81	5,793
United Kingdom	575	533	1,028	1,561
TOTAL	40,629	43,135	2,441	45,576

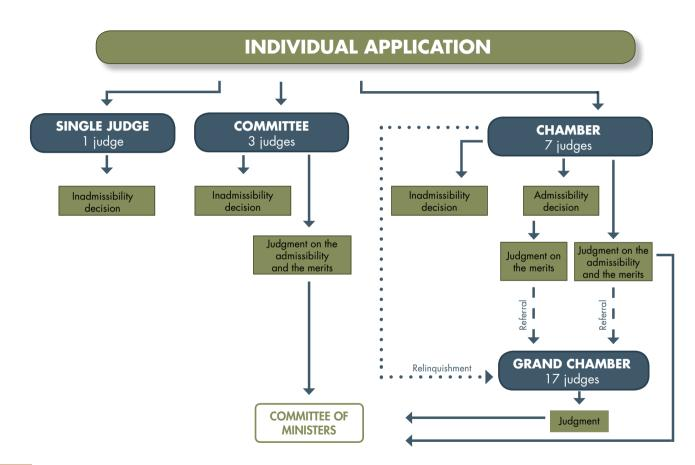
Simplified

flow chart

9

case-processing by the

Court



tota number a tudemo.	Friendly sent hading the violon	Hements Shire violation	Other judgit.	to the depth.	Profile indion of life	Inhuman of the stration	had of ending	Rective investment	inhibition of violation	RIGHT to " Ladwery Hors"	Right and st	Leme to a fair it.	Alth of process	Right No punto control controls	Kreedo. Shment with	of though out law	Freedow, and tomin III	dom of association of earth of the	Right and Sign	Right to di.	Prohibition effective !	Protection of discrimed	Right of prote	Right to educate	Right not to tree electric	Other Articles Punishes	ies of the Co.	Sawention .	
	Total	Total	Total	Total	Total	2	2	3	3	3	3	4	5	6	6	6	7	8	9	10	11	12	13	14	P1-1	P1-2	P1-3	P1-4	
Albania	7	7											2		1	5							4		5				
Andorra	0																												
Armenia	8	8							2	1			1	5				1			1		2		2				
Austria	8	5	2		1								1	1	2			1					1						
Azerbaijan	19	19							1	4			7	2				2			2		1		3		6		2
Belgium	13	11	1	1					3	1	1		3	5									2						
Bosnia and Herzegovina	3	2	1										1			1									1				
Bulgaria	32	28	2		2		2	1	10	5			3	5		3		3	2	1			9		6		2		
Croatia	25	17	8				1		2	3			4	5				6							2				
Сургиѕ	6	5			1								8	1									1	1					
Czech Republic	4		2	2																									
Denmark	0																												
Estonia	5	3	2											2	1			1					1		1				
Finland	7	5	2												1					1								3	
France	27	17	10						2		3		2	6		1		1		3			1						
Georgia	4	2	1		1													1						2					
Germany	11	6	5										1	3				1		2			1						
Greece	47	43	4						12			1	5	5	20	1				1	2		24	1	1	1		1	
Hungary	44	42	2			1	1		6				3	1	21								12	2	9				
Iceland	1	1																		1									
Ireland	0													<u> </u>															
Italy	24	21	3					1	1	1			7	1		1	1	6					2		7				1
Latvia	7	6			1				1	$oxed{oxed}$			4			$oxed{oxed}$		2		1				$oxed{oxed}$					
Liechtenstein	2	2												1	1														
Lithuania	14	9	2	1	2				1					1			1	1						1	4	7			

Violations

Article

and

State¹

Total number of indemnants	Eriendh settle	Hamens Strike	Right & Other Judgment Judgmen	Lock of deptiles	Profile inde	Inhuman of to the station	lack of entracting in	Condition in the chinent	ordition of stigation	RIGHT TO THE COUNTY OF STATES	Right and street labour	Lend foir II.	Act of proceed	Right. No punis. Ands	Freedow.	of thought.	Freedon Conscience	adom of asset ce and religi	Rid Lion	Right to an Lassociation	Prohibition affective !	protection of discrimedy	Right drops	Right to aducate	Right not to tree electrical	Other Articles Punisher	les of the Con	Mention	
	Total	Total	Total	Total	Total	2	2	3	3	3	3	4	5	6	6	6	7	8	9	10	11	12	13	14	P1-1	P1-2	P1-3	P1-4	
Luxembourg	1	1												2															
Malta	5	3	2										3												1				
Republic of Moldova	19	18		1			2		5	2			4	2		3		3			1		3		5				
Monaco	0																												
Montenegro	4	3			1				2	2					1														
Netherlands	1				1																								
Norway	1	1												1															
Poland	29	20	9				1		2	1		$ldsymbol{ldsymbol{ldsymbol{ldsymbol{eta}}}$	4	1	9	1		4		2			1		1		ш	ш	
Portugal	20	16	3		1	1	1						1	1	9			2		1			5		2				
Romania	84	72	5	1	6	1	6		27	13		$ldsymbol{ldsymbol{ldsymbol{ldsymbol{eta}}}$	3	13	7	5		4		2			2	3	7		2	1	
Russian Federation	116	109	6		1	15	20	4	44	20	8		58	19	6	8		6		1			22		15				5
San Marino	1	1										$ldsymbol{ldsymbol{ldsymbol{ldsymbol{eta}}}$						1									Ш	ш	
Serbia	17	16	1										1		1	15									14				
Slovak Republic	14	13			1								8	6	2			1					1		1		ш	ш	
Slovenia	14	13	1						2	3				3	6			2					3						
Spain	4	2	2							1				1													ш	ш	
Sweden	6		4	2																									
Switzerland	10	3	7									$ldsymbol{ldsymbol{eta}}$	1	لـــــا						2							ш	ш	
'The former Yugoslav Republic of Macedonia'	12	11			1	1		1	4	4				5	2			1											
Turkey	87	79	3		5	4	13	2	11	14			14	20	8	1		5		10	7		4		6		1		
Ukraine	51	50	1				10	1	19	13			32	13	5			5			1		7						2
United Kingdom	13	4	9										1		1			1									1		
Sub-total		694	100	8	25	23	58	10	157	88	12	1	182	131	104	45	2	61	2	28	14	0	110	10	94	1	12	5	10
Total			82		_	_	_			_	_																		

- I. This table has been generated automatically, using the conclusions in the HUDOC database.
- 2. Other judgments: just satisfaction, revision, preliminary objections and lack of jurisdiction.
- 3. Cases in which the Court held there would be a violation of Article 3 if the applicant was removed to a State where he/she was at risk of ill-treatment.
- 4. Figures in this column may include conditional violations.
- * Some judgments are against more than one State.

March 2016

European Court of Human Rights Public Relations Unit F-67075 Strasbourg cedex



www.echr.coe.int

